Structured Finance Residential Mortgage Servicer U.S.A.

Shellpoint Mortgage Servicing

Key Rating Drivers

Stable Loan Servicing Performance During Significant Portfolio Growth: Shellpoint Mortgage Servicing (SMS) has experienced significant loan servicing growth during the recent 36-month period, in alignment with the company's aggressive growth strategy. For instance, the Ditech acquisition has doubled SMS' servicing portfolio, and such acquisitions can present management challenges and disruptions in service levels; however. SMS has a track record of successfully onboarding loan transfers while also managing organic growth as a servicer for its affiliated lending partners.

Completed Technology Integration with Ditech: SMS has transferred 707,000 loans from Ditech's BKFS MSP system to its own customized Finastra Servicing Director system. The onboarding of loans and employees has occurred in five phases beginning in fourth-quarter 2019 through March 16, 2020. A loan transfer of this size can present a risk of data integrity issues arising; however, management represents that data integrity issues were identified and remediated during each phase of the loan transfer process.

Effective Enterprise-Wide Compliance Management Systems: SMS employs a multichannel compliance management system that includes quality control (QC), internal audit, and vendor management as well as compliance and litigation management.

Competitive Loan Administration Performance Metrics: Call center performance metrics are competitive with industry averages. Default administration metrics in foreclosure timelines and REO metrics show year-over-year improvement.

Financial Condition: Fitch Ratings does not publicly rate the credit and financial strength of SMS or New Residential. However, Fitch's Financial Institutions group reviewed SMS' financial statements to provide an internal assessment.

Servicer Considerations

- **Positive:** SMS has extensive management tenure in performing and non-performing servicing.
- Satisfactory servicer performance metrics and strong technology environment.
- Established history of successful loan boarding transfers, including Ditech, without a significant business disruption to date.
- **Negative:** The company has potential business disruption risk from significant portfolio growth.

Ratings

Residential Primary Servicer	
Subprime	RPS2- ^a
Residential Special Servicer	RSS2- ^a

^aLast rating action: Upgraded Nov. 19, 2019.

Rating Outlook

Stable

Applicable Criteria

Criteria for Rating Loan Servicers (February 2020)

Related Research

U.S. RMBS Servicer Handbook (April 2019)

Analysts

Richard Koch +1 646 582-4480 richard.koch@fitchratings.com

Joanna Sun +1 646 582-4560 joanna.sun@fitchratings.com

Servicer Overview

Shellpoint Mortgage Servicing (SMS) was established in 1998 as a high-touch servicer specializing in distressed loans. SMS operates from its primary servicing location in Greenville, SC, a second site in Houston, TX and a newly acquired location in Tempe, AZ. The company maintains a business relationship with Shellpoint Partners (Shellpoint), its parent/issuer, and NewRez, LLC, its sister company, which operates a mortgage origination business headquartered in Fort Washington, PA. SMS also services a large number of loans for New Residential Investment Corp. (New Residential), the New York City-based real estate investment trust that acquired all Shellpoint assets in 2018.

Shellpoint is a group of companies made up of NewRez LLC (fka New Penn Financial, LLC), a national mortgage lender specializing in the residential real estate market; Avenue 365 (a 45-state provider of title services to the real estate and mortgage industry); and E-Street Appraisal Management Company (oversees and manages a network of certified and licensed appraisers in 49 states).

NewRez is licensed to originate in 50 states, as well as the District of Columbia, Guam, Puerto Rico and the U.S. Virgin Islands. The company offers conventional, government and portfolio loan programs through three different channels: call center, retail and wholesale.

These companies operate as vertically integrated, residential mortgage banking entities with diversified revenue sources and capabilities. The companies do not provide any direct or indirect services to SMS' servicing operation.

As of Sept. 25, 2019, New Residential Investment Corp. acquired a significant amount of Ditech's servicing-related assets from bankruptcy court, and the deal closed on Oct. 1, 2019. In addition to 707,000 loans and more than 500 employees, New Residential also acquired Ditech's servicing platform in Tempe, AZ, which is now being managed by SMS. SMS management continues to make enhancements to systems and processes to accommodate growth. The servicer will need to focus on maintaining service levels while integrating the Ditech loan portfolio and employees, and merging corporate cultures and best practices.

Significant Changes

- Taking over the management of Ditech servicing assets after their acquisition by New Residential.
- The formation of two bifurcated servicing divisions to handle third-party clients and delinquent loans and a separate division to handle New Residential-purchased and NewRez-originated conforming loans.
- New senior staff including general counsel and an SVP of operations.
- Addition of a dedicated GNMA team for loss mitigation negotiations.
- Enhanced telecommunications software including improvements to the company's dialer and Interactive Voice Response technologies.

Rating Drivers

Stable Loan Servicing Performance During Significant Portfolio Growth

The Ditech acquisition has doubled SMS' loan servicing portfolio. The loan transfer was completed by March 16, 2020 and occurred in five phases that included the transitioning of loans from Ditech's Black Knight Financial Services' (BKFS) MSP servicing system to SMS' customized Finastra Servicing Director system as well as transitioning more than 500 Ditech employees to SMS. SMS has also assumed control of Ditech's servicing location in Tempe, AZ. SMS more than doubled its portfolio size from 229,000 to 638,000 loans from 2018 to 2019 and has once again double its portfolio size with the acquisition of Ditech. However, there are a number of synergies embedded in the acquisition, including the use of common third-party vendors, foreclosure, bankruptcy and vendor invoicing systems, and in some cases, common best practices. Management will continue to coordinate with former Ditech staff to integrate best practices and continue any necessary training on the new systems. Fitch will continue to monitor the technology and employee integration as developments occur.

(As of Sept. 30, 2019)	Amount (\$)	% of Market ^a	No. of Loans	% of Market ^a
Non-Agency Loans	33,803,537,486	6.67	106,704	3.57
Agency Loans	130,980,249,427	2.95	639,946	2.56
Owned Portfolio	227,667,904	0.03	551	0.02
Third-Party Servicing	19,315,628,490	12.44	73,993	9.42
Other (Not Included in Above Categories)	_	_	_	_
Total Servicing Portfolio	184,327,083,308	1.40	821,194	1.17

^aMarket share based on latest available data (3Q19) supplied by Fitch-rated servicers. Source: Shellpoint Mortgage Servicing.

Completed Technology Integration with Ditech

The Ditech loan transfer process began in October 2019 and was completed on March 16, 2020. SMS successfully transitioned the boarding of 115,000 to 150,000 loans per month from the MSP system to Servicing Director, a customized core servicing system. The company utilizes ancillary systems to support various servicing processes. A proprietary data warehouse provides internal data reporting capabilities. The company uses the BKFS Loansphere foreclosure and bankruptcy modules for case tracking, reporting and vendor invoicing. Fitch acknowledges that a loan servicing transfer of this size can present data integrity issues as well as have a negative impact on service levels. However, SMS has experience mapping loan transfers from the MSP system utilizing Servicing Director's import tool, which was aid in the loan onboarding. Additionally, the onboarding schedule, which was based on a monthly approach, provided sufficient time to identify mapping issues and any other data transfer issues that arise with sufficient time to remediate resulting in minimal disruption to the servicing platform.

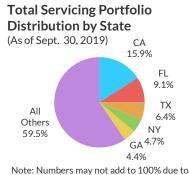
SMS' technology has been effectively designed to disseminate portfolio information to clients, investors, trustees and other information recipients, as defined in servicing agreements. SMS continues to invest in technology enhancements to support its servicing platform, provide improved customer service and accommodate portfolio growth. Upcoming developments include enhancements to SMS' loss mitigation portal such as smartphone application integration for photographing and scanning documents, E-signature capabilities to facilitate the modification closing process, and instructional videos on the customer website for information on loss mitigation options. Additional improvements include enhanced telecommunications software with dialer and interactive voice response technology. Management indicated that they are open to considering further business process enhancements via blockchain technology in the future.

SMS has real-time replication to its Houston location, with a full-time technology staff on hand for maintenance and disaster recovery assistance. The servicer's failover process is highly automated. The company's disaster recovery and business continuity plan is based on mirrored servicing functions among its geographically diverse locations in Greenville, SC, Houston, TX and, now, Tempe, AZ. Investor accounting and reporting are situated in a single site and management indicated their desire to have backup personnel at a second site for business continuity purposes. The business continuity plan incorporates pandemic planning and is tested annually. Intrusion testing is performed internally and by a third-party vendor. An SSAE 16 SOC 1 Type 2 report is provided annually by a third-party auditing firm.

The company offers as many as eight mandatory information security courses on an annual basis. Password administration is conducted via Microsoft Active Directory, and there is a quarterly review of user access credentials.

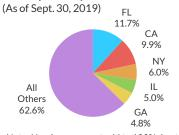
Management has indicated that an integral aspect of the integration plan will be incorporating best information technology practices between SMS and Ditech's Tempe, AZ servicing platform. It is anticipated that the Tempe, AZ location will enhance the overall company's disaster recovery and business continuity plan as well as provide a time zone differential for call center operating hours and access to regional job markets.

U.S.A.



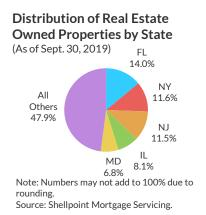
rounding. Source: Shellpoint Mortgage Servicing.

Distribution of Loans 90+ Days Delinguent by State



Note: Numbers may not add to 100% due to rounding.

Source: Shellpoint Mortgage Servicing.



Effective Enterprise-Wide Compliance Management Systems

SMS employs a multichannel compliance management system that includes QC, internal audit and vendor management as well as compliance and litigation management. The company's compliance monitoring environment consists of four lines of defense that include quality assurance, QC, complaint management and internal audit. Quality assurance is embedded in each business unit and is focused on daily preventative controls to identify risk gaps proactively. QC uses monthly testing of completed processes to determine operational quality and compliance with regulations. Complaint management conducts continuous daily and monthly monitoring and root cause analysis of customer complaints to identify trends for remediation and training. The company's change management process encompasses tracking, reporting, process updates and control implementation of more than 250 annual changes. Policies and procedures are available on the company's intranet, and a centralized technical writer coordinates all changes and updates.

Internal audit consists of 30 employees based in Greenville, SC. An annual audit schedule is developed and an audit calendar is released. Audit results are tracked via an issue tracking database and that is accessible by the change management team and are discussed during a weekly meeting conducted with compliance personnel. An escalation process is in place to review overdue action plans. Fitch analysts reviewed the company's audit reports performed over an 18-month period and found them to be satisfactory with a few opportunities for improvements. Similarly, the company's quality assurance reports were comprehensive and indicated satisfactory results. The company's Regulation AB report issued Feb. 19, 2019 indicated full compliance with the specified requirements.

Satisfactory Loan Administration Performance Metrics

Monthly payments are received via several different channels, including a third-party lockbox vendor, a customer website, online banking, a paper check and an interactive voice (IVR) response unit. Approximately 82% of all monthly payments are posted electronically. The following is a summary of SMS' payment processing channels during the past 12 months:

- lockbox processing accounts for 14% of monthly payments with a rejection rate of 1%;
- customer online banking accounts for 19% of payments;
- an average of 20% of monthly payments are made on the website;
- automated clearing house processing accounts for 32% of monthly payments;
- about 18% of monthly payments are processed via paper check; and
- monthly average of misapplied payments is a low 0.02%.

Bank accounts are balanced and reconciled daily among the payment processing and investor reporting groups to ensure timely posting and depositing of funds. SMS is servicing loans from over 150 securitizations and adds an average of approximately five new private securities each month. Reporting formats are fully customizable, and file delivery can be accomplished via secure email, website upload or file transfer protocol.

SMS continues to invest in information technology to support its customer relationship management effort. As of May 31, 2019, the customer service effort consisted of 160 employees located across SMS' multiple U.S. servicing locations. Customer service handles inbound calls that are 30 days or less delinquent, as well as outbound welcome calls on newly acquired loans.

The company effectively monitors natural disaster risk in its portfolio. Geographic portfolio diversity is satisfactory, with the top five states by unit number representing about 42% of the portfolio and 47% by UPB, thereby minimizing the concentration risk and associated impact of a regional economic downturn or climate disaster. Specially trained natural disaster agents ensure that the call center is prepared for natural disasters such as hurricanes, tornadoes, snowstorms and earthquakes. The team reviews call center capacity and develops special scripting for agents to use, and posts disaster information messages for the IVR and the website.

A comprehensive multi-week new hire training program includes a corporate overview, compliance education, product and technology training and a nesting period with side-by-side mentoring. The company offers continuing education and training as part of a career path program that can lead to



internal advancement and minimize employee turnover. The company employs 12 Spanish language agents, including a supervisor, at its call center.

Every customer service call is recorded and routinely monitored for quality and compliance by a QC group that scores four calls per agent per month. Fitch reviewed a random sampling of customer service and collection calls and found them to be of satisfactory quality overall.

Overall, SMS has satisfactory customer service and borrower information technologies in place that include an interactive response unit for self-service and a customer-centric internet site for account information, loan data, payment remittance options and account statements.

The company's three call centers have expanded hours of operation to handle about 77,000 calls per month. Hazard and flood insurance-related calls are handled by the third-party insurance vendor and monitored by SMS for quality. Quality assurance reviews approximately 5–10 calls per month and agents receive formal scorecards. A call monitoring scorecard is revised as necessary based on weekly calibration sessions. SMS' call center performance metrics are within acceptable industry service levels as follows:

- average speed to answer is 58 seconds;
- the abandonment rate is 4.09%;
- first call resolution rate is 90%; and
- the IVR unit handles about 43% of incoming calls.

SMS has acceptable policies and processes in place for escrow account administration and oversight as illustrated by the following performance metrics:

- the company collects escrow for the payment of real estate taxes (86%), hazard insurance (83%) and flood insurance (4%);
- lender placed insurance for loans 60 or less days delinquent and loans 60 or more days delinquent is a low 3.69% and 4.12%, respectively; and
- the overall flat cancellation rate for lender placed hazard insurance is 26.25%, which should be targeted for improvement.

The company's delinquent account collection effort is conducted among its multiple call center locations, which provide extended calling hours for its demographically diverse portfolio. An auto-dialer is used predominantly for early-stage account collections, while manual dialing is used for high-risk campaigns, as well as e-mail and text, where permissible. A capacity planning approach is used to optimize scheduling and utilization of staff resources, and the company has extended evening and Saturday hours to reach a geographically diverse portfolio. A proprietary risk score is assigned to accounts, and is calculated from data that include payment history, FICO score (for some clients), loan type and best time to call. Call frequency is based on the behavior score.

The company's collection metrics generally evidence an effective delinquency management effort. SMS reported the following loan collection performance metrics:

- monthly average speed to answer rate of 80 seconds;
- monthly average abandonment rate of 4.09%;
- promise to pay rate of 76%; and
- right party contact rate of about 31%.

Obtaining a reason for default, updating financial information, and identifying an appropriate workout or exit strategy are critical during borrower outreach efforts. Calling campaigns are customized based on a variety of factors depending on portfolio and borrower characteristics, and regular meetings with investors are conducted to establish goals.

Collector performance is measured against internal key performance indicators and a monthly scorecard is produced for each agent. Call quality is measured via call monitoring by the quality assurance team, and compliance with applicable regulations is also assessed.

FitchRatings

The loss mitigation team oversees a portfolio of about 11,000 active loss mitigation cases. A single point of contact (SPOC) is assigned at loan boarding and provides a cradle-to-grave dedicated contact person. An intake team reviews the loss mitigation packages for completeness, and an underwriting team reviews the loan workout applications for approval. A proprietary loan workout decisioning model is used to analyze loans for workout approvals pursuant to investor guidelines. SMS utilizes a web portal for borrowers to submit loss mitigation applications and supporting documentation.

The bankruptcy team currently oversees about 8,900 bankruptcy cases. A third-party default workflow management system is used to track the status of bankruptcy cases and manage attorney network performance. The primary servicing system tracks pre- and post-petition payments. As of May 31, 2019, about 90% of bankruptcy cases were Chapter 13 and 10% were Chapter 7 with about 64% of bankruptcy cases performing according to their plan. The company will generally have its outside counsel file a motion for relief after the account has become 60+ days delinquent. The entire loan servicing portfolio is scrubbed daily against a third-party public bankruptcy cases.

The foreclosure team currently oversees more than 18,000 foreclosure cases. Foreclosure review begins when the loan is 75+ days delinquent. A quality assurance checklist is used to ensure that all collection contact and loan workout opportunities have been exhausted prior to foreclosure referral. Monthly quality reviews are performed by the foreclosure manager and QC groups. A third-party default workflow management system is used to track the status of foreclosure cases and manage attorney network performance. SMS reports that there is an average of 57 days to cure title issues and that 33% of foreclosures are resolved via third-party sales.

The company manages the REO marketing process internally with a staff of 50 employees using multiple third-party vendor systems to track the marketing and sale of REOs. About 5,200 properties entered the REO pipeline during the past 12 months. The company adheres to the Protecting Tenants at Foreclosure Act and bona fide tenants stay in the property through lease expiration. Presently, there is only one REO tenant rental. SMS reported that the average number of days to complete an eviction is 211 days and the average number of days to market an REO property is 303. Additionally, the company reported a cash-for-keys success rate of 53% and a sales price to current list price ratio of 99%.

Financial Condition

The servicer and/or its parent company's financial condition is an important indication of its ability to meet obligations, including advancing if applicable and the funding of its operations. Fitch's financial review includes an assessment of the ability of the company to weather adverse market conditions, finance expansions and make capital investments as it focuses on sustaining or growing the servicing platform. Typically, servicers with an investment-grade credit rating will receive a higher score in the financial condition category of Fitch's review.

Fitch does not publicly rate the credit and financial strength of SMS or its parent, New Residential Investment Corp. However, Fitch's Financial Institutions group reviewed the company's financial statements to provide an internal assessment, and the outcome of the assessment is incorporated into Fitch's overall evaluation of the servicer.

Rating Sensitivities

Fitch's analysis incorporates a sensitivity analysis to demonstrate how the servicer ratings would react to material changes in the financial condition of the servicer. The implied rating sensitivities are only an indication of some potential outcomes and do not consider other risk factors that the servicer ratings may become exposed to, such as the servicer's ability to manage the serviced portfolio, or material changes in the portfolio composition, including rapid growth and/or deterioration in credit quality, and unanticipated regulatory actions or settlements.

The sensitivity analysis of the financial condition was conducted at two notches up and down from the internal credit assessment of New Residential Investment Corp. The financial condition analysis indicated that rating migration would not occur with one or two notches of deterioration or improvement in the parent's financial assessment.

Select Staffing Metrics^a

(As of May31, 2019)	Subject Servicer Provided Data	
% of Temp Staff (Including Contract)	1.8	Superior
% of Voluntary Turnover	12.3	Strong
% of Involuntary Turnover	4.5	Superior
Training: 12-mo. Average No. of Hours for Staff Members (Excluding New Hires)	30.00	Adequate
Training: 12-mo. Average No. of Hours for New Hires	130.00	Superior
^a Assessment based on collected data from Fitch-rated servicers.		

Source: Shellpoint Mortgage Servicing.

Main Systems

Applications, Interfaces and Tools	Name	Vendor Product, Customized Vendor Product or Proprietary				
Core Servicing	Servicing Director	Customized Vendor Product				
Customer Service	Avaya Aura Contact Center (IVR) CallMiner Eureka (Speech Recognition)	Vendor Products				
Collections	Avaya Aura Contact Center (IVR) CallMiner Eureka (Speech Recognition)	Vendor Products				
Loss Mitigation	Loss Mitigation System LMS; Black Knight LoanSphere	Proprietary (LMS); Vendor Product (LoanSphere)				
Bankruptcy	Bankruptcy Management System (Module within Servicing Director)	Customized Vendor Product				
Foreclosure	Black Knight LoanSphere (Default Management)	Vendor Products				
REO	Pyramid Platform; Equator REO Module	Vendor products				

Select Loan Admin Metrics^a

(%, As of May 31, 2019)	Subject Servicer Provided Data	Fitch Assessment
Suspense Items Aged 30+ Days	3.6	Superior
Misapplied Payment	0.0	Superior
Hold Time (Speed to Answer by CSR in Seconds)	58.62	Adequate
Abandonment Rate	4.1	Adequate
^a Assessment based on collected data from Fitch-rated servicers	s CSR – Customer service	e representative. Note: Metrics

"Assessment based on collected data from Fitch-rated servicers. CSR – Customer service representative. Note: Metrics are for the most recent 12-month period. Source: Shellpoint Mortgage Servicing.

Select Default Metrics^a

(As of Sept. 30, 2019)	Subject Servicer Provided Data	Fitch Assessment
Hold Time (Speed to Answer by CSR in Seconds)	81	Below Average
Abandonment Rate (%)	12.00	Below Average

^aAssessment based on collected data from Fitch-rated servicers. CSR – Customer service representative. Note: Metrics are for the most recent 12-month period. Source: Shellpoint Mortgage Servicing.

Product Type: Prime

Delinquency Statistics – Prime

		2017	,			2018			2019				
(Years as of Sept. 30)	Amount (\$000) A	% of Amount	No. of Loans	% of No. of Loans	Amount (\$000)	% of Amount	No. of Loans		Amount (\$000) A	% of Amount		% of No. of Loans	
30 to 59 Days	45,983	5.4	95	6.1	65,668	6	167	8	1,293,987	4.4	6,830	9.1	
60 to 89 Days	24,095	2.9	61	3.9	17,954	2	46	2	503,947	1.7	2,708	3.6	
90+ Days	91,008	10.8	192	12.3	74,653	7	142	7	566,000	1.9	3,129	4.2	
All Loans in Bankruptcy Status	64,349	7.6	138	8.9	52,362	5	108	5	347,694	1.2	2,137	2.9	
In Foreclosure Status (Excluding Bankruptcy)	191,351	22.7	362	23.2	122,671	11	230	12	1,220,612	4.2	5,704	7.6	
Subtotal	416,787	49.3	848	54.4	333,307	30	693	35	3,932,241	13.4	20,508	27.4	
In REO Status	65,218	7.7	124	8.0	28,794	3	54	3	169,104	0.6	886	1.2	
Total Delinquency	482,005	57.1	972	62.4	362,101	33	747	38	4,101,344	14.0	21,394	28.6	
Total Non-Agency RMBS Prime Portfolio	844,949	_	1,559	_	1,093,596	_	1,966	_	29,365,680	_	74,864	_	

REO – Real estate owned. Note: Numbers may not add due to rounding. Data reflect the Mortgage Bankers Association method of delinquency reporting. Source: Shellpoint Mortgage Servicing.

Average 12-Month Delinquency Migration – Prime

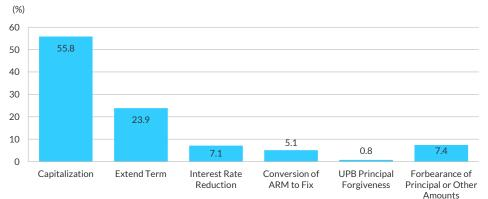
(% of No. of Loans, 12-Month Period Ended Sept. 30, 2019)

Status at Beginning of Month	Status at End of Month													
	No. of Loans	Paid in Full	Current	30 Days	60 Days	90+ Days	ВК	FC	REO	Charged Off	Service Released	Liquidated at a Loss		
Current	41,064	0.0	99.2	0.7	0.0	0.0	0.1	0.0	0.0	0.0	0.0	0.0		
30 Days	1,667	0.0	59.8	33.8	6.2	0.2	0.2	0.0	0.0	0.0	0.0	0.0		
60 Days	503	0.0	21.7	28.6	37.2	12.2	0.3	0.0	0.0	0.0	0.0	0.0		
90 Days or More	381	0.0	10.0	6.2	9.3	58.5	0.7	15.0	0.2	0.0	0.0	0.0		
Bankruptcy	476	0.0	4.4	0.3	0.2	0.7	94.2	0.2	0.0	0.0	0.0	0.0		
Foreclosure	905	0.0	2.9	0.3	0.2	0.5	0.2	93.9	2.0	0.0	0.0	0.0		


Source: Shellpoint Mortgage Servicing.

Modification Features – Prime

(As of Sept. 30, 2019, Based on 394 Modifications)



Resolution of Non-Agency RMBS Prime Loans 60+ Days Delinquent Ending Sept. 30, 2019



Note: Individual loans may be counted with multiple modification features. Source: Shellpoint Mortgage Servicing. Source: Shellpoint Mortgage Servicing.

Product Type: Special

Delinquency Statistics – Special

		2017	,			2018	3	2019				
(Years as of Sept. 30)	Amount (\$000) A	% of Amount	No. of Loans	% of No. of Loans	Amount (\$000)	% of Amount	No. of Loans	% of No. of Loans	Amount (\$000)	% of Amount		% of No of Loans
30 to 59 Days	134,365	6	724	8	195,751	8	1,094	10	227,504	8	1,410	8
60 to 89 Days	123,001	6	599	6	139,031	6	722	6	132,681	5	699	Z
90+ Days	330,636	16	1,420	15	323,636	14	1,466	13	115,797	4	886	Ľ
All Loans in Bankruptcy Status	132,869	6	590	6	136,463	6	697	6	140,900	5	745	2
In Foreclosure Status (Excluding Bankruptcy)	289,585	14	827	9	324,775	14	997	9	504,630	17	1,800	11
Subtotal	1,010,456	47	4,160	44	1,119,656	48	4,976	44	1,121,513	39	5,540	33
In REO Status	13,772	1	33	0	20,466	1	53	0	86,366	3	279	2
Total Delinquency	1,024,229	48	4,193	44	1,140,122	48	5,029	44	1,207,878	42	5,819	34
Total Non-Agency RMBS Special Portfolio	2,132,335	-	9,528	_	2,355,520	_	11,340		2,892,926	_	16,970	_

REO - Real estate owned. Note: Numbers may not add due to rounding. Data reflect the Mortgage Bankers Association method of delinquency reporting. Source: Shellpoint Mortgage Servicing.

Average 12-Month Delinquency Migration – Special

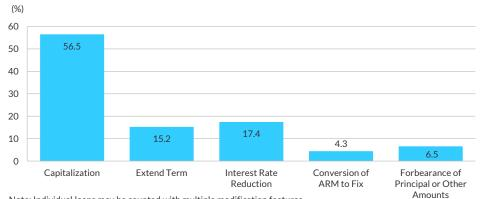
(% of No. of Loans, 12-Month Period Ended Sept. 30, 2019)

Status at Beginning of Month	Status at End of Month												
	No. of Loans	Paid in Full	Current	30 Days	60 Days	90+ Days	ВК	FC	REO	Charged Off	Service Released	Liquidated at a Loss	
Current	4,029	0.0	83.1	15.8	0.6	0.2	0.2	0.0	0.0	0.0	0.0	0.0	
30 Days	2,059	0.0	16.7	36.4	45.6	0.9	0.3	0.1	0.0	0.0	0.0	0.0	
60 Days	2,299	0.0	4.2	9.8	46.4	39.1	0.4	0.1	0.0	0.0	0.0	0.0	
90 Days or More	8,173	0.0	0.9	0.8	3.6	83.9	0.5	10.2	0.1	0.0	0.0	0.0	
Bankruptcy	3,811	0.0	0.2	0.1	0.1	1.6	94.7	3.3	0.0	0.0	0.0	0.0	
Foreclosure	9,546	0.0	0.5	0.1	0.1	0.6	1.8	94.9	2.0	0.0	0.0	0.0	

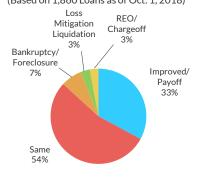
Source: Shellpoint Mortgage Servicing.

Modification Features – Special

(As of Sept. 30, 2019, Based on 46 Modifications)



Resolution of Non-Agency RMBS Special Servicing Loans 60+ Days Delinquent Ending Sept. 30, 2019 (Based on 1,860 Loans as of Oct. 1, 2018)



Source: Shellpoint Mortgage Servicing.

Note: Individual loans may be counted with multiple modification features. Source: Shellpoint Mortgage Servicing.

FitchRatings

ALL FITCH CREDIT RATINGS ARE SUBJECT TO CERTAIN LIMITATIONS AND DISCLAIMERS. PLEASE READ THESE LIMITATIONS AND DISCLAIMERS BY FOLLOWING THIS LINK: HTTPS://FITCHRATINGS.COM/UNDERSTANDINGCREDITRATINGS. IN ADDITION, RATING DEFINITIONS AND THE TERMS OF USE OF SUCH RATINGS ARE AVAILABLE ON THE AGENCY'S PUBLIC WEB SITE AT WWW.FITCHRATINGS.COM. PUBLISHED RATINGS, CRITERIA, AND METHODOLOGIES ARE AVAILABLE FROM THIS SITE AT ALL TIMES. FITCH'S CODE OF CONDUCT, CONFIDENTIALITY, CONFLICTS OF INTEREST, AFFILIATE FIREWALL, COMPLIANCE, AND OTHER RELEVANT POLICIES AND PROCEDURES ARE ALSO AVAILABLE FROM THE CODE OF CONDUCT SECTION OF THIS SITE. FITCH MAY HAVE PROVIDED ANOTHER PERMISSIBLE SERVICE TO THE RATED ENTITY OR ITS RELATED THIRD PARTIES. DETAILS OF THIS SERVICE FOR RATINGS FOR WHICH THE LEAD ANALYST IS BASED IN AN EU-REGISTERED ENTITY CAN BE FOUND ON THE ENTITY SUMMARY PAGE FOR THIS ISSUER ON THE FITCH WEBSITE.

Copyright © 2020 by Fitch Ratings, Inc., Fitch Ratings Ltd. and its subsidiaries. 33 Whitehall Street, NY, NY 10004. Telephone: 1-800-753-4824, (212) 908-0500. Fax: (212) 480-4435. Reproduction or retransmission in whole or in part is prohibited except by permission. All rights reserved. In issuing and maintaining its ratings and in making other reports (including forecast information), Fitch relies on factual information if receives from issuers and underwriters and from other sources Fitch believes to be credible. Fitch conducts a reasonable investigation of the factual information relied upon by it in accordance with its ratings methodology, and obtains reasonable verification of that information from independent sources, to the extent such sources are available for a given security or in a given jurisdiction. The manner of Fitch's factual investigation and the scope of the third-party verification is will vary depending on the nature of the rated security and its issuer, the requirements and practices in the jurisdiction in which the rated security is offered and sold and/or the issuer is located, the availability and nature of relevant public information, access to the management of the issuer and its advisers, the availability of pre-existing third-party verification such as audit reports, agreed-upon procedures letters, appraisals, actuarial reports, engineering reports, legal opinions and other reports provided by third parties, the availability of independent and competent third-party verification sources with respect to the particular security or in the particular jurisdiction of the issuer, and a variety of other factors. Users of Fitch's ratings and reports should understand that neither an enhanced factual investigation nor any third-party verification can ensure that all of the information Fitch relies on in connection with a rating or a report will be accuracy of thering documents and other reports. In issuing its ratings and its reports, Fitch must rely on the work of experts, including independ

The information in this report is provided "as is" without any representation or warranty of any kind, and Fitch does not represent or warrant that the report or any of its contents will meet any of the requirements of a recipient of the report. A Fitch rating is an opinion as to the creditworthiness of a security. This opinion and reports made by Fitch are based on established criteria and methodologies that Fitch is continuously evaluating and updating. Therefore, ratings and reports are the collective work product of Fitch and no individual, or group of individuals, is solely responsible for a rating or a report. The rating does not address the risk of loss due to risks other than credit risk, unless such risk is specifically mentioned. Fitch is not engaged in the offer or sale of any security. All Fitch reports have shared authorship. Individuals identified in a Fitch report were involved in, but are not solely responsible for, the opinions stated therein. The individuals are named for contact purposes only. A report providing a Fitch rating is neither a prospectus nor a substitute for the information assembled, verified and presented to investors by the issuer and its agents in connection with the sale of the securities. Ratings may be changed or withdrawn at any time for any reason in the sole discretion of Fitch. Fitch does not provide investment advice of any sort. Ratings are not a recommendation to buy, sell, or hold any security. Ratings do not comment on the adequacy of market price, the suitability of any security for a particular investor, or the tax-exempt nature or taxability of payments made in respect to any security. Fitch receives fees from issuers, insurers, guarantors, other obligors, and underwriters for rating securities. Such fees generally vary from US\$1,000 to US\$750,000 (or the applicable currency equivalent) per issue. In certain cases, Fitch will rate all or a number of issues issued by a particular issuer, or insured or guaranteed by a particular insurer or guarantor, for a single annual fee. Such fees are expected to vary from US\$10,000 to US\$1,500,000 (or the applicable currency equivalent). The assignment, publication, or dissemination of a rating by Fitch shall not constitute a consent by Fitch to use its name as an expert in connection with any registration statement filed under the United States securities laws, the Financial Services and Markets Act of 2000 of the United Kingdom, or the securities laws of any particular jurisdiction. Due to the relative efficiency of electronic publishing and distribution, Fitch research may be available to electronic subscribers up to three days earlier than to print subscribers

For Australia, New Zealand, Taiwan and South Korea only: Fitch Australia Pty Ltd holds an Australian financial services license (AFS license no. 337123) which authorizes it to provide credit ratings to wholesale clients only. Credit ratings information published by Fitch is not intended to be used by persons who are retail clients within the meaning of the Corporations Act 2001.